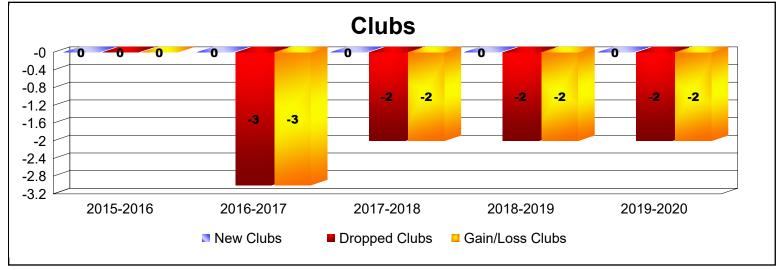
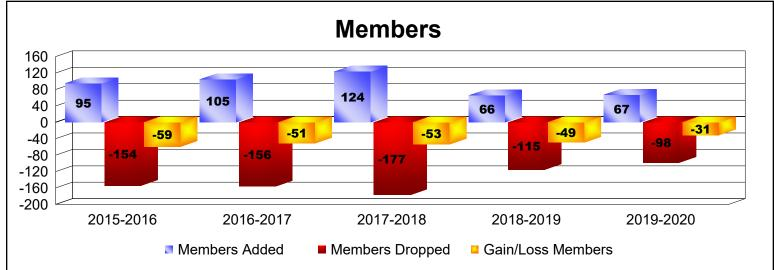
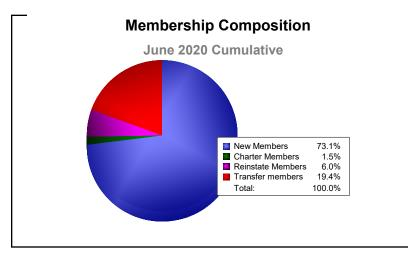
District 36 R

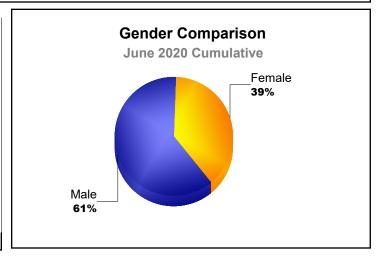
As of June 2020 Cumulative

Year	New Clubs	Dropped Clubs	Gain/ Loss Clubs	New Members	Charter Members	Reinstate Members	Transfer Members	Total Member Added	Total Members Dropped	Gain/ Loss Members
2015-2016	0	0	0	84	3	3	5	95	-154	-59
2016-2017	0	-3	-3	89	2	6	8	105	-156	-51
2017-2018	0	-2	-2	91	3	3	27	124	-177	-53
2018-2019	0	-2	-2	57	0	3	6	66	-115	-49
2019-2020	0	-2	-2	49	1	4	13	67	-98	-31
Average	0	-2	-2	74	2	4	12	91	-140	-49









MBR0065 Page 1 of 1 7/7/2020 3:47:33AM